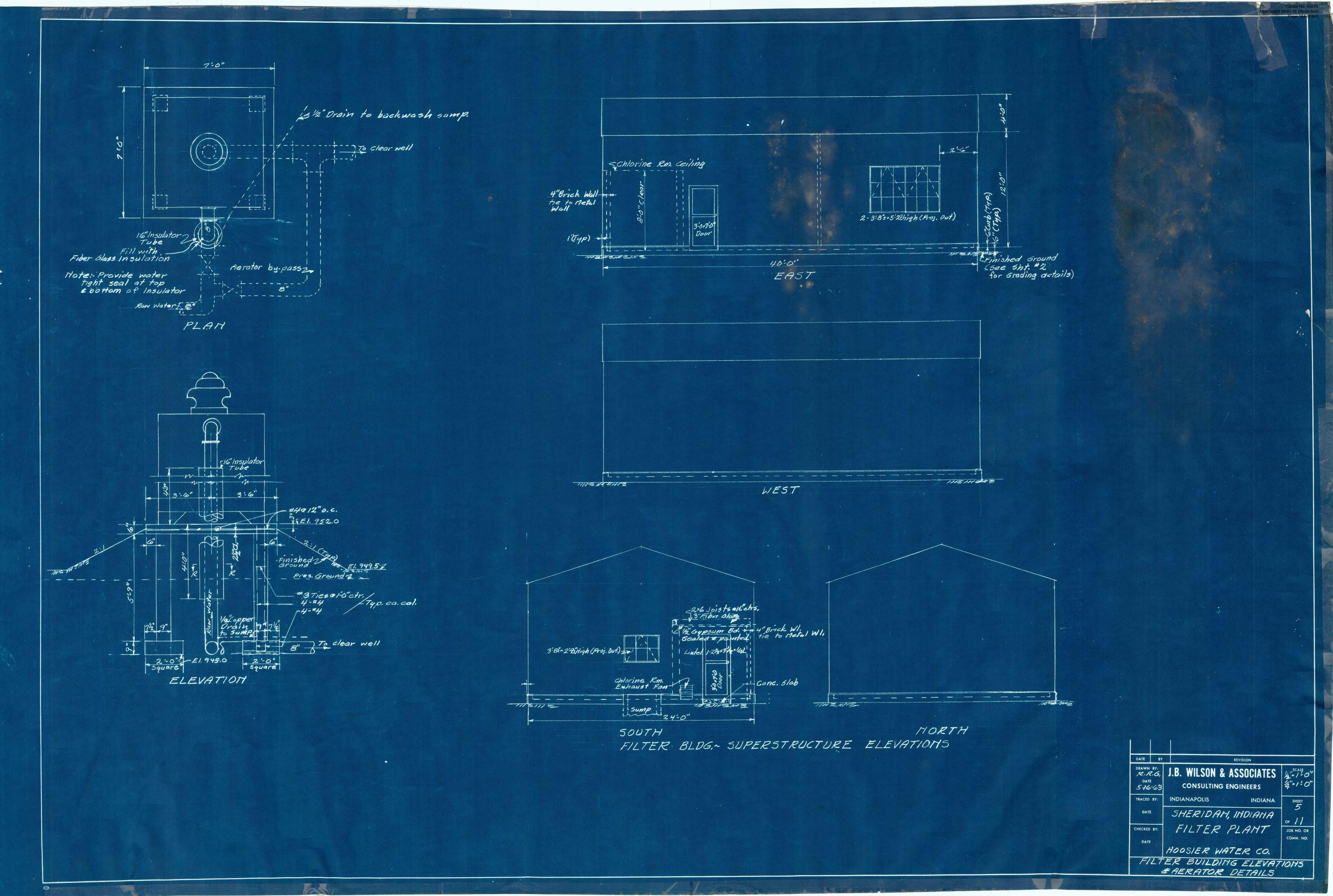

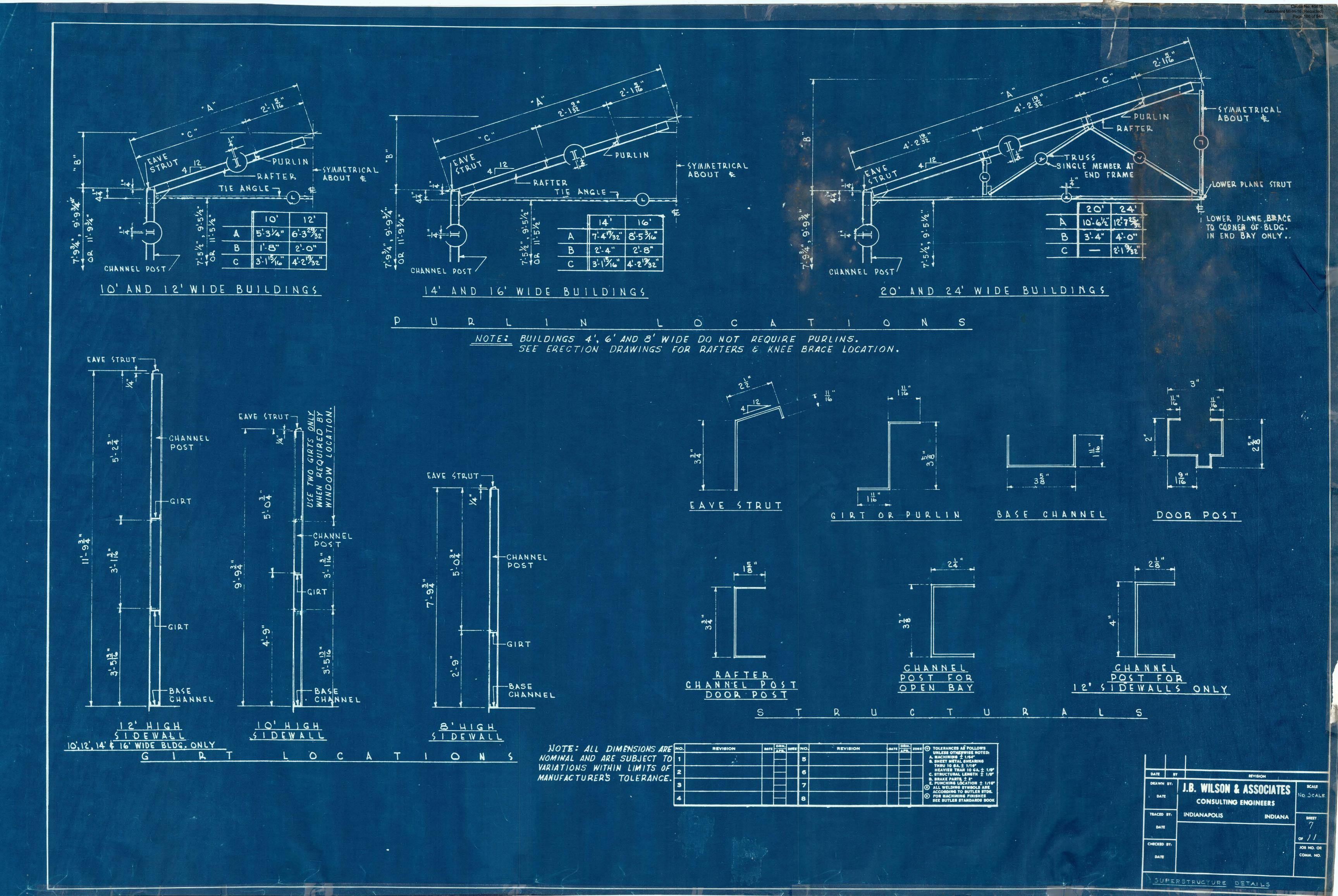
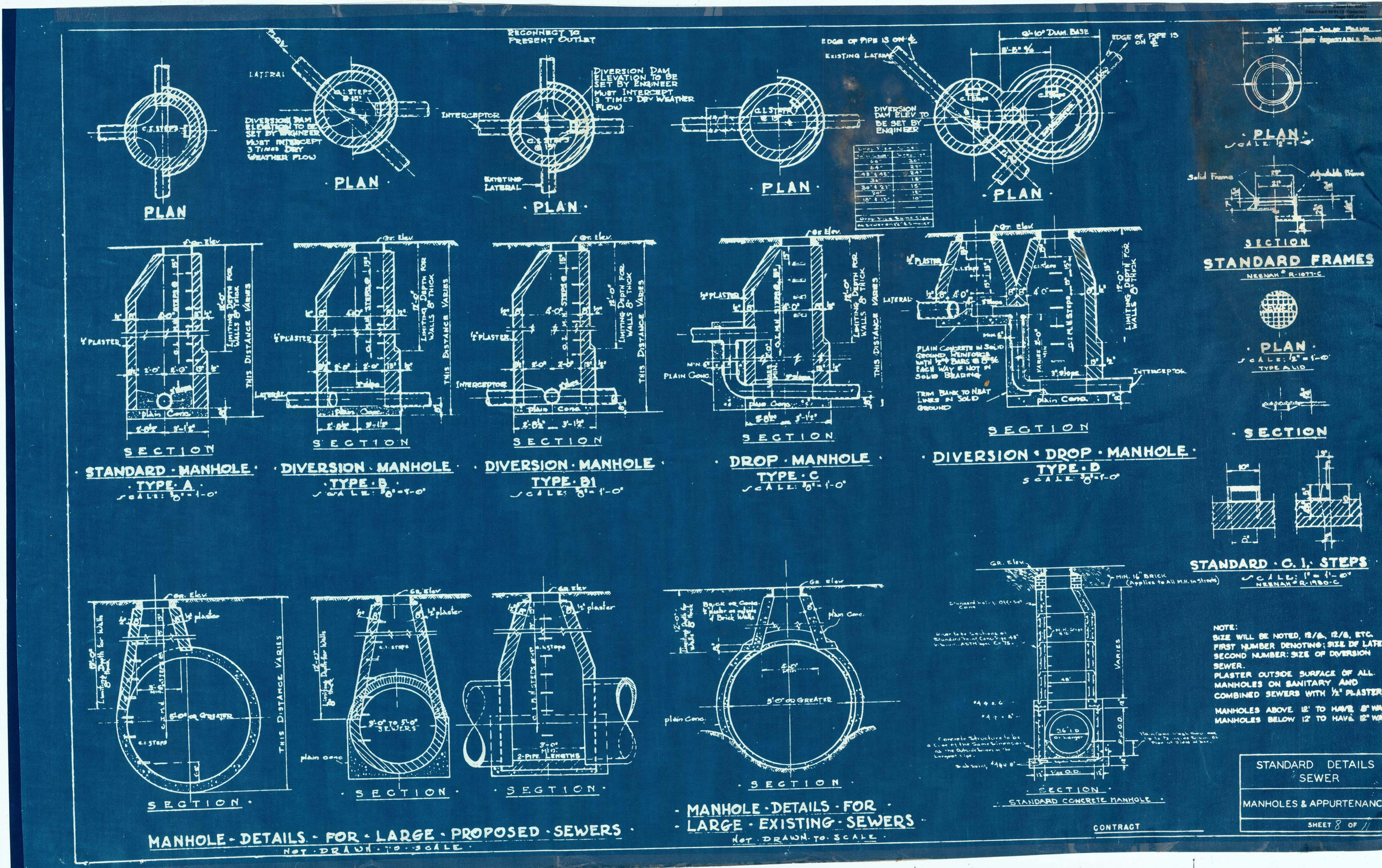


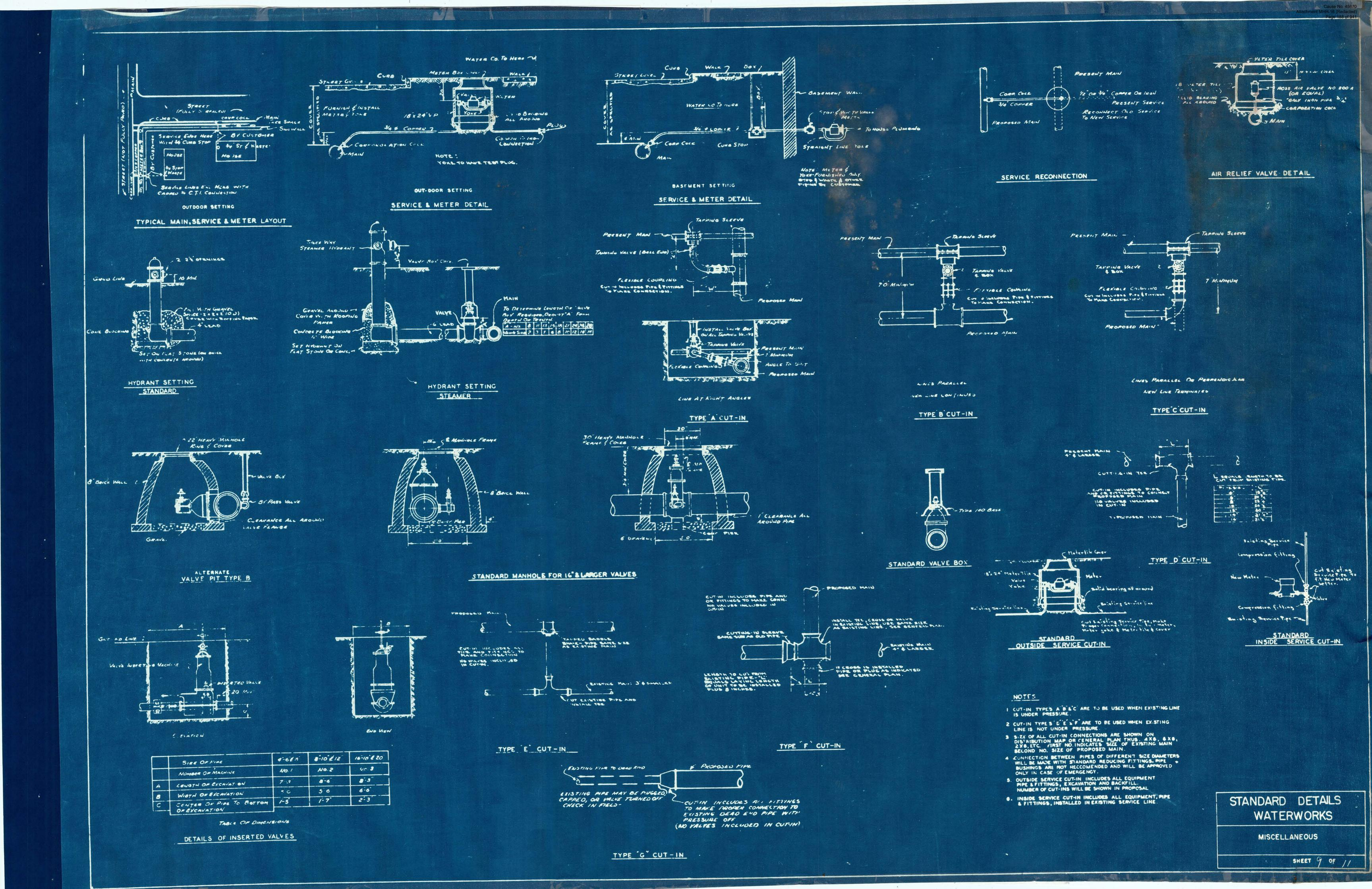
PAGE 183-185 REDACTED DUE TO HOMELAND SECURITY CONCERNS

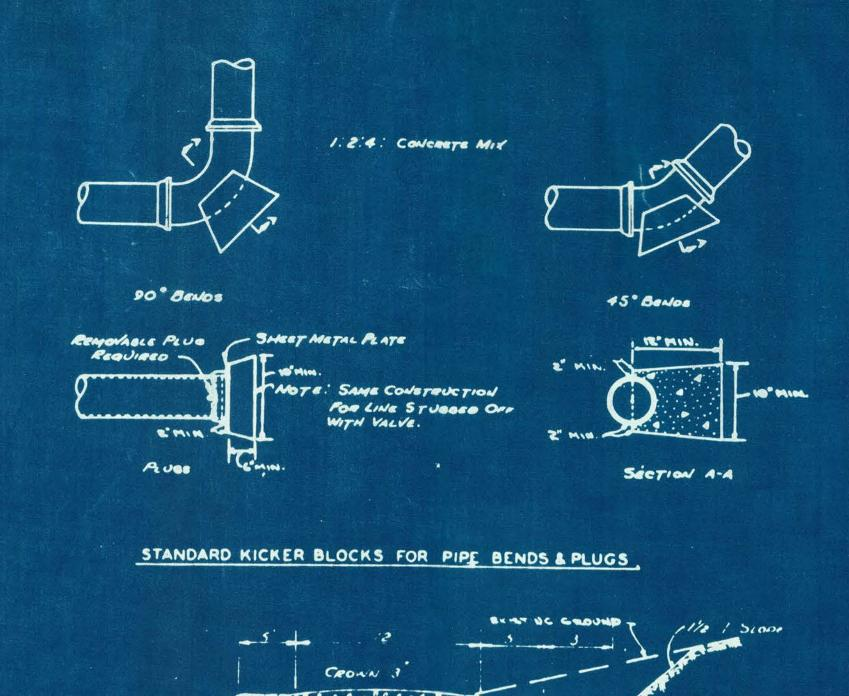












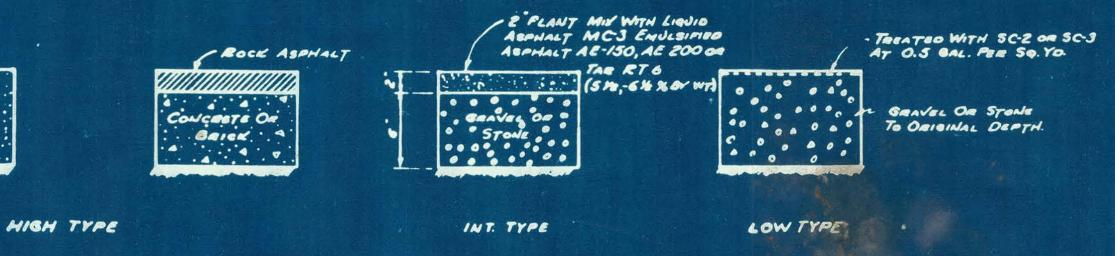
6 ROADWAY GRAVEL

CUT SECTION

FILL SECT ON

POADWAY

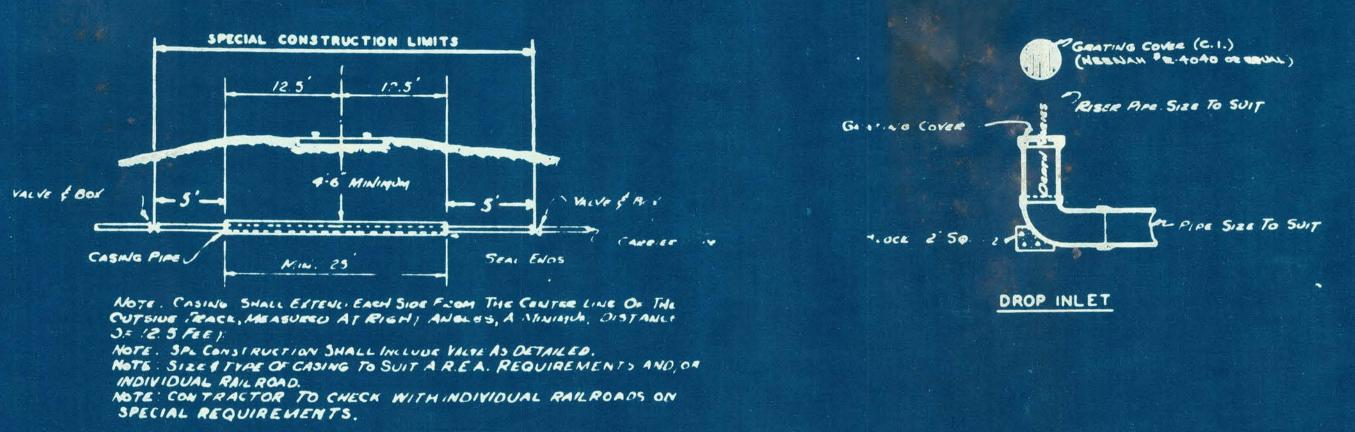
SLOPE 1/2 1-

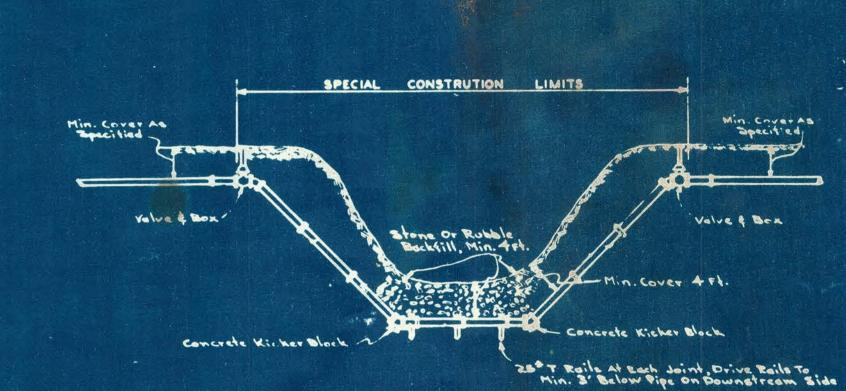


PAVEMENT REPLACEMENT

RAILROAD CROSSING

Concers On





STANDARD L TYPE HEADWALL

CONCRETE HEADWALL

PLAN

ELEVATION

COLLAR HEADWALL

. STREAM CROSSING .

STANDARD DETAILS
WATERWORKS

MISCELLANEOUS
SHEET 10 of 11

PAGE 190 REDACTED DUE TO HOMELAND SECURITY CONCERNS

WATERWORKS SYSTEM IMPROVEMENTS

FOR THE TOWN OF SHERIDAN, INDIANA

DIVISION I- WATER MAINS AND PLANT IMPROVEMENTS DIVISION II- ELEVATED WATER STORAGE TANK

APPROVED BY:
TOWN BOARD OF TRUSTEES

WILLIAM M. INMAN

PRESIDENT

JOHN D. SNETHEN

MEMBER

CLEO R. GOTSHALL

MEMBER

M.D. WESSLER & ASSOCIATES, INC.
CONSULTING ENGINEERS
INDIANAPOLIS, INDIANA

MARCH 20,1985

EASEMENT DRAWINGS

FOR
WATERWORKS SYSTEM IMPROVEMENTS
SHERIDAN, INDIANA

ERTIFIED BY: Wonald S. COREY

APPROVED BY: WILLIAM M. INMAN, PRESIDENT TOWN BOARD OF TRUSTEES

CERTIFIED BY:

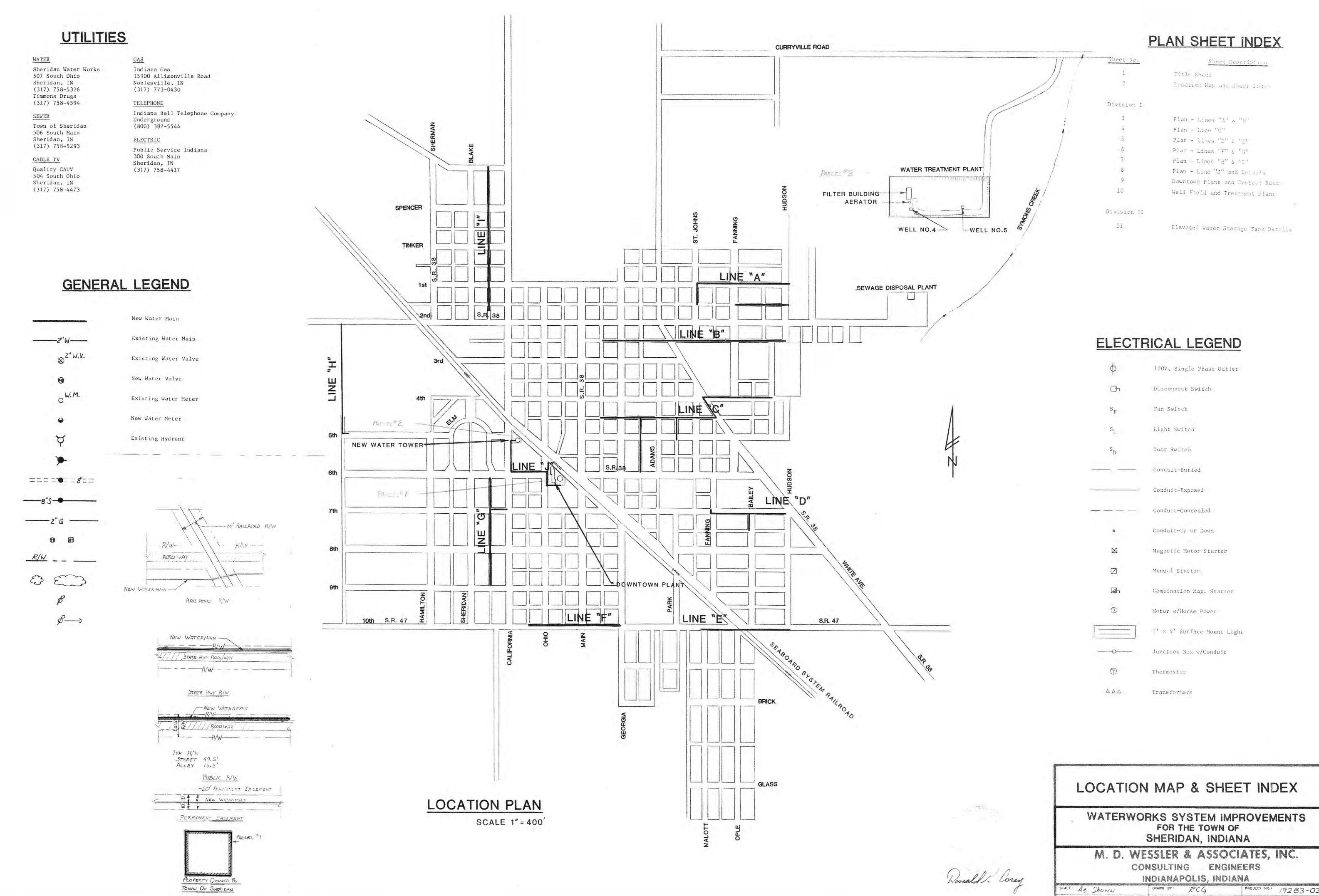
Melvin D. Wessler

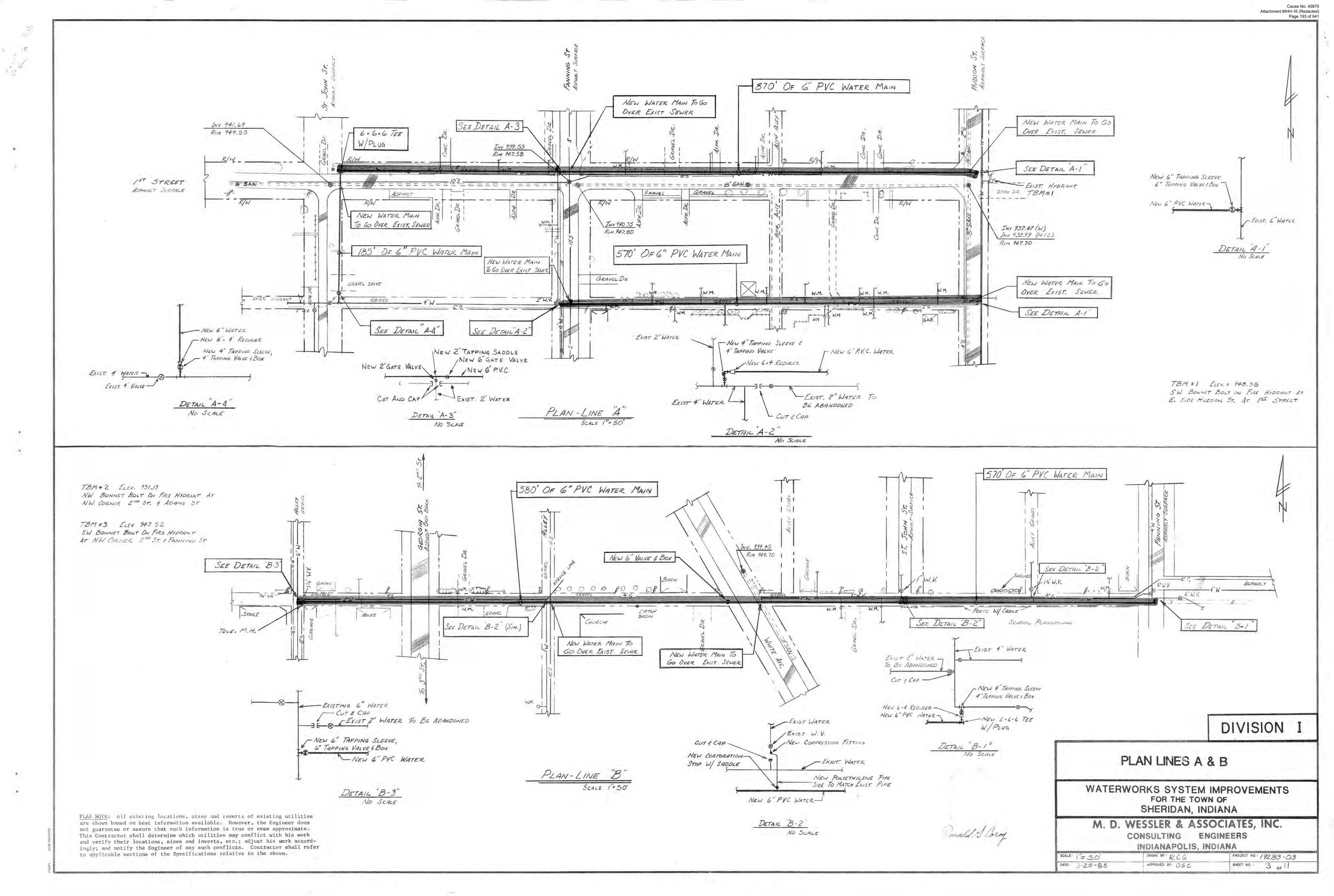
REGISTERED ENGINEER STATE OF INDIANA NO. 12215

DONALD G. COREY
REGISTERED ENGINEER STATE OF INDIANA

INDIANA NO. 133

DATE: 3-2085



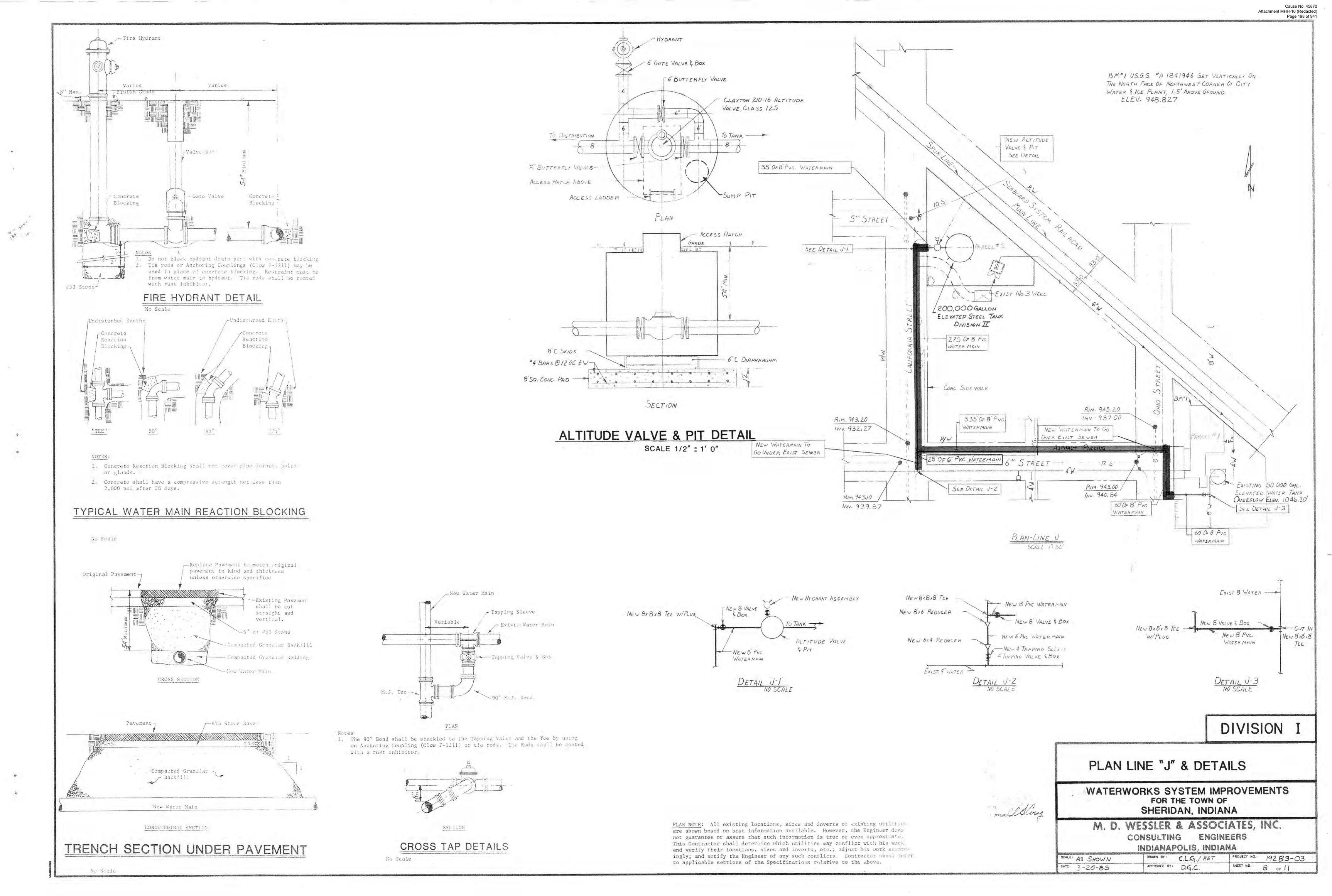


Cause No. 45870

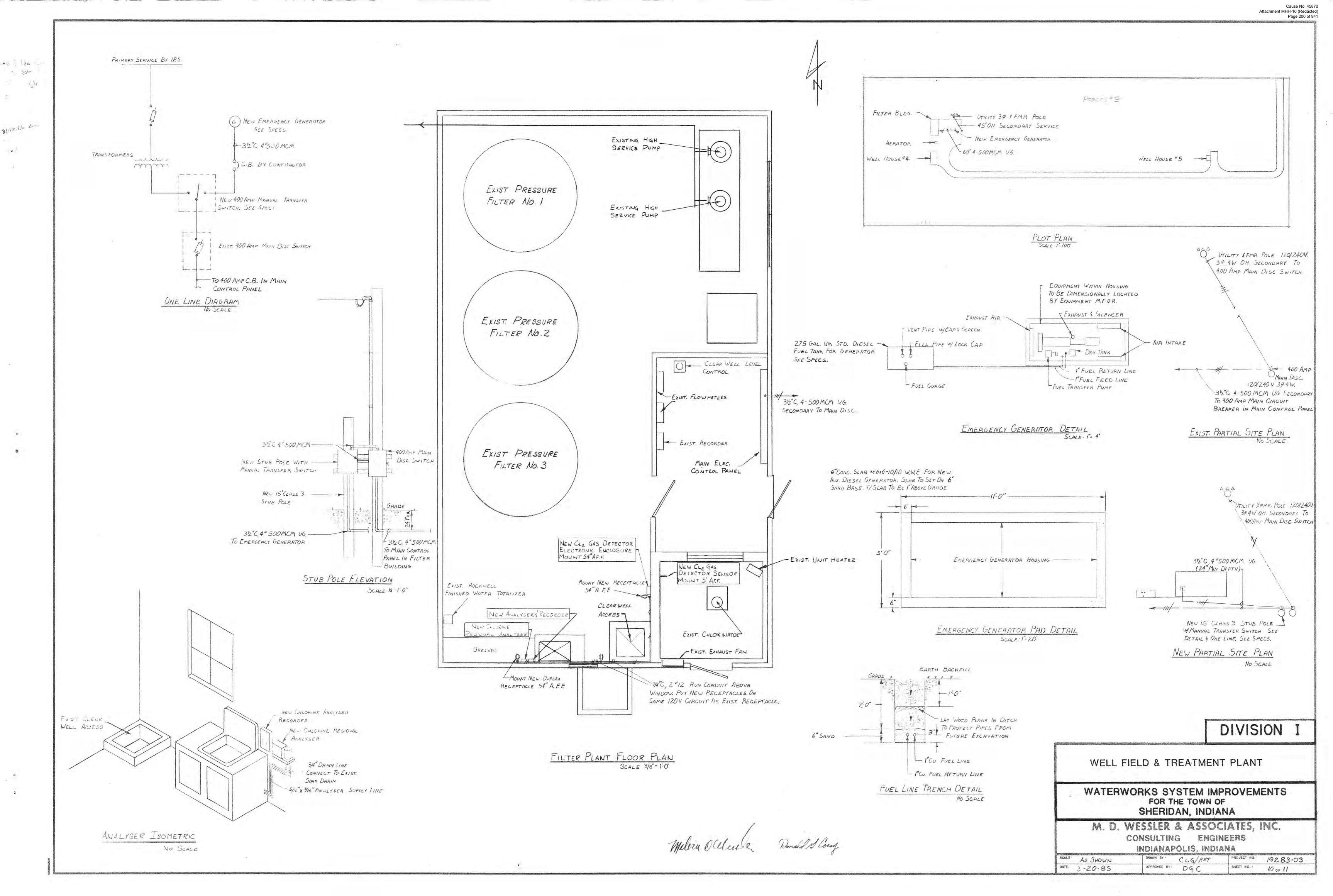
Attachment MHH-16 (Redacted)

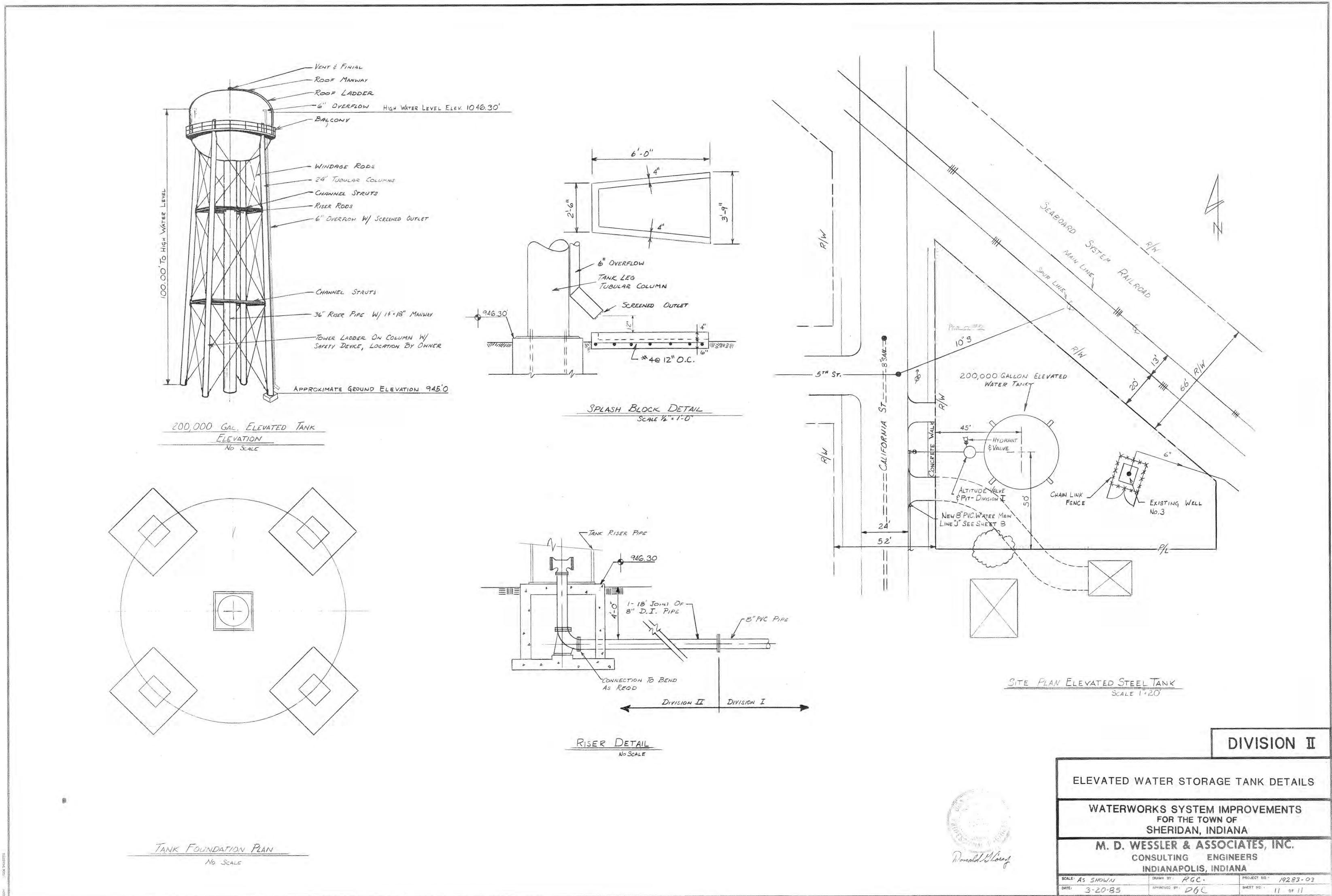
Cause No. 45870

Cause No. 45870



PAGES 199-200 REDACTED DUE TO HOMELAND SECURITY CONCERNS





Cause No. 45870 Attachment MHH-16 (Redacted) Page 201 of 941

EAGON & ASSOCIATES, INC. Service Layer Credits: Source: Esri, Maxar, GeoEye, Earthstar CNES/Airbus DS, USDA, USGS, AeroGRID, IGN, and the GIS Community Well 6 Well 5 Well4 08-1 F:\ARCGIS\Sheridan\mxd\Fig1 - Well Field Location Map.mxd Legend **Production Wells** Test Boring 400 800 Well Field Boundary Scale in Feet



DESIGN CONCEPT

APPENDIX E

MONTHLY REPORT OF OPERATION DATA January 2020 - April 2022

Certification # ##929466 WTD 72357 I certify, under penalty of law, by this signature that this document was prepared by me, or under my direction, and the information submitted is to the best of my knowledge and belief, true, accurate and complete term also aware that there are significant penalties for submitting false information

IDEM Field Rep: Dale Pershing

Sheridan-Plant PWS-ID:5229014

Indiana American Water

Month: Year

		Filters		Chemicals	(LBS/MG)	Chemic	als (lbs)			Physica	l and Che	emical Da	ta (mg/L)		Chi	orine R	esidual (n	ng/L)	Misc
	freated Water	Filter Run (hours)_ TOTAL	Wash Water (MGD) Total	Total CI2	Phosphate- Bland (PO4)	Fotal Ct.2	Phosphate Blend (PO4)	EITAD	Effort	Eff Hard	Rewleon	Efficat	Saw Min	EHMA	EN PO4	Straiz free	eff (L)2 Total	Dist CLJ Free	Diaz CLJ Total	Remarks
1/1/2020	0.174			57.47		10						0.10			1.80		1.90		2.60	
1/2/2020	0.167			59.88	11,98	10	2					0.30			1.60		2.60		2,40	
1/3/2020	0.159			62.89	12.58	10	2					0.30			1.60		2.70		2.60	
1/4/2020	0.154			64.94	12.99	10	2					0.20		I	2.80		2,60		2.70	
1/5/2020	0 165			60 61		10	2					0.10			1.50		1.30		2.30	
1/6/2020	0.182			60.44		11	1					0.20			1.50		2.60		2.50	
1/7/2020	0.175			57.14		10	2					1 10			1.10		1.70		2.60	
1/8/2020	0.161			62.11		10						0.40			1.20		2.70		2.50	
1/9/2020	0.174			45.98			1					0.30			1.10		2.40		2.30	
1/10/2020	0.135			66.67		9	- 1					0.30			1.10		2,40		2.30	
1/11/2020	0.140			71.43	14.29	10	2					0.30			1.10		2.30		2.30	
1/12/2020	0.184			54.35		10	2					0.20			1.10		2.40		2.10	
1/13/2020	0.168			59.52		10	2					0.30			1.10		2.30		2.40	
1/14/2020	0.173			52.02	5,78	9	1					0.30			1.20		2.20		2.30	
1/15/2020	0.169			47.34	11.83		2			1		0.30			1.00		2.30		2.20	
1/16/2020	0.157			57.32	6.37	9	1					0.30			1.40		2.20		230	
1/17/2020	0.177			45.20	11.30		2					0.30			1.30		2.40		2.10	
1/18/2020	0 143			62.94		9	1 0					0.30			0.30		2.30		2.30	
1/19/2020	0.198			40 40		- 8	0					0.30			1.00		2.30		2.30	
1/20/2020	0.167			65.87	11.98	11	2					030			0.20		2.30		2.30	
1/21/2020	0.186			48.39	5.38	9	1					0.30			0.30		2.30		230	
1/22/2020	0.155			58.06	19.35	- 5	3					0.20			130		230		2 20	
1/23/2020	0.157			57.32	12.74	9	2	360	8.10	380	2.70		0.10	0.02			2.10		230	
1/24/2020	0.162			55.56	18.52	9	3					0.30			1.60		2.40		2.30	
1/25/2020	0.165			54.55	12.12	9	1 2					0.00			2.80		2.00		2.10	
1/26/2020	0 192			52.08	15.63	- 10	3					0.30			2.80		1.90		2.00	
1/27/2020	0.229			39 30		9						0.30			1.80		2.10		2.10	
1/28/2020	0.157			50.96	12.74	8	2	1				0.00			1.40		2.20		2.10	
1/29/2020	0.169			65.09	17.75	11	. 3					0.10			1.80		2.00		2.10	
1/30/2020	0.186			53.76	16.13	10	3					0.10			1.90		2.20		2.20	
1/31/2020	0.185			59.46	10,81	11	1 2					0.30		L	1.90		2.20		1.90	
Total	5.27			1749.05		294			8.10				0.10							
Average	0.17	#DIV/0!		56.42		4			8.10				0.10				2.25		2.30	
Min	0.14	0.0	0.000	39.30		8	0		8 10				0.10							
Max	0.23	0.0	0.000	71.43	19 35	11	3	360	8 10	380	2.70	1.10	0.10	0.02	2.80	0.00	2.70	0.00	2.70	

Comments: Chemicals are measured in wet lbs unless otherwise noted

Operator Signature:

Certification # WT072357

IDEM Field Rep: Dale Pershing

Indiana American Water

I certify, under penalty of law, by this signature that this document was prepared by me, or under my direction, and the information submitted is to the best of my knowledge and belief, true, accurate and complete, I am also aware that there are significant penalties for submitting false information.

5.26

25.64

360

360

8.10

420 420

2.70

0.10

0.09

0.09

0.07

0.07

6.25

64.71

Sheridan-Plant PWS-ID:5229014

Month: Year

0.13

0.25

		Filters		Chemicals	(LBS/MG)	Chemic	als (lbs)			Physica	al and Che	emical Da	ta (mg/L) i		Ch	lorine R	esidual (n	ng/L)	Misc
	Treated Water	Filter Run (hours)_ TOTAL	Wash Water (MGD) Total	Total CL2 (chlorine)	Phosphate- Blend (PO4)	Total GL2 (chlorine)	Phosphate- Blend (PO4)	Eff Alk	Eff pH	Eff Hard	Raw Iron	Eff iron	Raw Min	Eff Mn	Eff PO4	Eli CL2	EFF CL2	Dict CL2	Dist GLZ Total	Remarks
2/1/2020	0.210	1,500.00		52.38		11				-		0.20	11077 1117	5111100	0.70		2.10		2 20	Remarks
2/2/2020	0.160			43.75	18.75	7	3					0.10			2.00		1.90		2.10	
2/3/2020	0.200			35,00	15.00	7	3	360	8.10	420	2,70	0.30	0.09	0.07			2.20		2.10	
2/4/2020	0.156			64.10	25.64	10	4					0.20	2122	0.07	1.80		2.30		2.10	
2/5/2020	0.210			38,10	9.52	8	2					0.30			1.90		1.80		2.00	
2/6/2020	0.177			45.20	11,30	8	2					0.10			1.80		2.00		2,00	
2/7/2020	0.200			55.00	15.00	11	3					0.20			2.60		2.00		1.90	
2/8/2020	0.200			40.00	10.00	8	2					0.30			1.80		2.10		1.90	
2/9/2020	0.170			47.06	11.76	8	2					0.30			1.90	-	2.10		1.60	
2/10/2020	0,170			64.71	17.65	- 11	3					0.30			2.80		2.00		1,60	
2/11/2020	0.180			44.44	16.67	8	3					0.20			1.90		2.00		1.90	
2/12/2020	0.170			58.82	17.65	10	3					0.30			2.20		1.90		2.00	
2/13/2020	0.190			31.58	15.79	6	3					0.20			1.70		2.10		1.90	
2/14/2020	0.180			33.33	16.67	6	3					0.20			1.70		2.00		1.80	
2/15/2020	0.150			53,33	13.33	8	2					0.20			2.80		1.90		1.90	
2/16/2020	0,180			50,00	16.67	9	3					0.20			0.60		1.90		1.90	
2/17/2020	0.250			40.00		10	6					0.30			2.50		2.00		1.70	
2/18/2020	0.130			61.54		8	3					0.10			1.80		1.90		1.90	
2/19/2020	0.180			50,00		9	3					0.20			2.20		1.90		1.80	
2/20/2020	0.170			47.06		8	3					0,30			2.70		2,00		1.90	
2/21/2020	0.160			50.00		8	3					0.30			2.00		2,00		1.80	
2/22/2020	0.140			50.00		7	3					0.20			1.90		1.90		1.90	
2/23/2020	0.170			41.18			3					0,30			1.90		2.00		2.00	
2/24/2020	0.190			42.11		8						0.10			2.00		1.90		1.70	
2/25/2020	0.160			43.75		7	3					0.20			1.90		1.80		1.90	
2/26/2020	0.160			43,75		7	2					0.20			2.00		1.90		1.90	
2/27/2020	0.170			41.18		7	2					0.20			1.90		1.90		1.80	
2/28/2020	0.160			43.75		7	2					0.10			1.90		1.90		1.70	
2/29/2020	0,160			6.25	12.50	1	2					0.20			1.80		2,10		1.90	
Total [5.10	0.0	0.000	1317.36	458.18	230	80	360	8.10	120	2.70		0.00	0.07	54.00				53.00	
Average		#DIV/0!		45.43		200	3		8.10		2.70	6.30	0.09	0.07		0.00	57.50		54.80	
Min	0.13						3		8.10			0.22	0.09	0.07	1.95	#DIV/0!	1.98	#DIV/01	1.89	

0.00

1.80 2.30

0.00

1.60 2.20

0.60 2.80

0.000 Comments: Chemicals are measured in wet lbs unless otherwise noted

KITK KUDILIZE FUT Byen Smith

Certification # WT072357

Indiana American Water

I certify, under penalty of law, by this signature that this document was prepared by me, or under my direction, and the information submitted is to the best of my knowledge and belief, true, accurate and complete, I am also aware that there are significant penalties for submitting false information.

Sheridan-Plant PWS-ID:5229014 IDEM Field Rep: Dale Pershing

Form 100

Month:

March 2020

		Filters		Chemicals	(LBS/MG)	Chemic	als (lbs)			Physica	and Che	mical Da	ta (mg/L))		Ch	lorine R	esidual (r	ng/L)	Misc
	Treated Water (MGD)	Filter Run (hours)_ TOTAL	Wash Water (MGD) Total	Total CL2 (chlorine)	Phosphate- Blend (PO4)	Total CL2 (chlorine)	Phosphate- Blend (PO4)	Eff Alk	Eff pH	Eff Hard	Raw Iron	Eff Iron	Rew Mn	Elf Mn	Eff PO4	Eff CL2	Eff CL2	Dist CL2	Dist CL2 Total	Remarks
3/1/2020	0.064			140.63	31.25	9	2	360	8.00	380	2.20	0.10	0.12	0.05	1,40		1.80		1.80	- Allmatei
3/2/2020	0.065			138.46	46.15	9	3		8.00			0.10			2.00		1.90		1.70	
3/3/2020	0.065			123.08	30.77	8	2		7.90			0.20			1.80		2.00		1.70	
3/4/2020	0.065		n 1	107.69	46.15	7	3		8.00			0.30			2.00		2.00		1.60	
3/5/2020	0.065			123,08	46.15	8	3		8.00			0.30			2.00		1.90		1.80	
3/6/2020	0.065			123,08	46,15	8	3		8.00			0.20			2.00		1.90		1.90	
3/7/2020	0.065			107,69		7	0	(i ii	8.00			0.30			2.00		1.70		1,60	
3/8/2020	0.066			121.21	75.76	8	5		8,00			0,30			2.20		1.90		1.70	
3/9/2020	0.066			136,36	45.45	9	3		8.00			0,30			2.10		1.90		1.90	
3/10/2020	0.066			106,06	45.45	7	3		7.90			0.30			2,60		1,20		1.70	
3/11/2020	0.066			121,21	30.30	8	2		8,00			0,20			1.70		1,80		1.90	
3/12/2020	0.066	1		136,36	45.45	9	3		7,70			0.20			1.90		2.00		1,80	
3/13/2020	0.066			136.36	45.45	9	3		7,70			0,20			1,90		2,00		1.70	
3/14/2020	0.067			119.40	44.78	8	3		7,70			0,20			1.80		2,00		1,60	
3/15/2020	0.067			104.48	29.85	7	2		7.70			0.30			2,60		1,90		1,80	
3/16/2020	0.067			104.48	44.78	7	3		7.80			0.20			2,20		1,70		1,90	
3/17/2020	0.067			134,33	44.78	9	3		7.70			0.30			2.50		2,30		2,00	
3/18/2020	0.067			104.48	14.93	7	1	- 0	7,80			0.20			2.00		1.90		1,90	
3/19/2020	0.067			134.33	44.78	9	3		7,70			0.30			2.70		1.90		1,90	
3/20/2020	0.068			88.24	29.41	6	2		7,70			0.10			2.30		2.10		0.30	
3/21/2020	0.068			117.65	29,41	8	2		7.70			0.30			2-10		2.40		1.40	
3/22/2020	0.068			117.65	44.12	8	3		7.80			0.20			2.00		2.20		2,20	
3/23/2020	0.068			117.65	44.12	8	3		7.70			0.20			2.10	-	2.30		2.40	
3/24/2020	0.068			102.94	29.41	7	2		770			0.20			2.00		2.40		2.40	
3/25/2020	0.068			147 06	44.12	10	- 3		7_80			0.30			2.70		2.50		2-40	
3/26/2020	0.069			115.94	43.48	8	3		7,70			0.10			2.80		2.30		2.30	
3/27/2020	0.069			115,94	43.48	8	3		7.70			0.20			2.00		2,20		2,30	
3/28/2020	0.069	<u> </u>		115,94	43,48	8	3		7.70			0.30			2.00		1.50		2.30	
3/29/2020	0.069			115.94	43.48	8	3					0.20			2.00		2.30		2.20	
3/30/2020	0.069			144,93	43.48	10	3		7.80			0.20			2.00		2.30		2.30	
3/31/2020	0.069			144.93	43.48	10	3		7.70			0.10			2.00		2,40		2.30	
Total	2.07	0.0	0.000	3767,57	1239.85	252	83	360	234.60	380	2.20	6.90	0.12	0.05	65.40	0.00	62,60	0.00	58.70	
Average	0.07	#DIV/0!	#DIV/0!	121.53	41.33	8	3	360	7.82	380	2.20	0.22	0.12	0.05		#DIV/0!	2.02		1.89	
Min	0.06	0.0	0.000	88.24	14.93	6	0	360	7.70	380	2 20	0.10	0.12	0.05	1.40	0.00	1.20	0.00	0.30	
Max	0.07	0.0	0.000	147.06	75.76	10	5	360	8.00	380	2.20	0.30	0.12	0.05		0.00	2.50	0.00	2.40	

Comments: Chemicals are measured in wet lbs unless otherwise noted

Indiana American Water

I certify, under penalty of law, by this signature that this document was prepared by me, or under my direction, and the information submitted is to the best of my knowledge and belief, true, accurate and complete. I am also aware that there are significant penalties for submitting false information.

Sheridan-Plant

IDEM Field Rep: Dale Pershing

Certification # WT072357

PWS-ID:5229014

Month: Year

		Filters		Chemicals	(LBS/MG)	Chemic	als (lbs)			Physica	l and Che	emical Da	ta (mg/L)		Ch	lorine Re	esidual (r	ng/L)	Misc
	Treated Water (MGD)	Filter Run (hours)_ TOTAL	Wash Water (MGD) Total	Total CL2 (chlorine)	Phosphate- Blend (PO4)	Fotal CL2 (chlorine)	Phosphate- Blend (PC4)	Et! Alk	EH pH	Eff Hard	Raw from	Efficien	Raw No	Eff Nio	EMPON.	Eff CL2	Eff CLZ	Dist CL2	District2	Remarks
4/1/2020				51.28	12.82	8	2	380	7.80	380	2.70	0.10	0.10	0.08	2.20		2,40		2.30	- William VI
4/2/2020	0.169			47.34	17.75	8	3		7.70			0.20			2.00		2,40		2.30	
4/3/2020	0,162			49.38	18.52	8	3		7.70			0.10			2.30		2.40		2.30	
4/4/2020	0.145			55.17	20,69	8	3		7.70			0.30			2.00		2.40		2,30	
4/5/2020	0.171			46.78	17.54	8	3		7.70			0.20			2.10		2 30		2,20	
4/6/2020	0.139			71.94	21.58	10	3		7.70			0.10			1.80		2.40		2.10	
4/7/2020	0.201			54.73	14,93	11	3		7.80			0.40			1.90		2.50		2.00	
4/8/2020	0.149			53.69	20.13	8	3		7.70			0.30			2.00		2.30		2.30	
4/9/2020	0,155			51.61	12.90	8	2		7.70			0,10			1.90		2.20		2.10	
4/10/2020	0,184			54.35	16.30	10	3					0.20			2.50		2.30		2.00	
4/11/2020	0.153			58.82	19,61	9	3					0.10			2.00		2.10		2,10	
4/12/2020	0,152			52.63	13.16	8	2		7.80			0,10			2.80		2.20		2.00	
4/13/2020	0.161			49.69	18.63	8	3		7.70			0,30			1,90		2.10		2.20	
4/14/2020	0.173			52.02	17.34	9	3		7.80			0.20			2.20		2.30		2.20	
4/15/2020	0,156			57,69	19.23	9	3		7.70			0.30			2,00		2,40		2,30	
4/16/2020	0.164			54.88	18.29	9	3		7.70			0.30			2.10		2.30		2,20	
4/17/2020	0,165			54,55	18.18	9	3		7.70			0.10			2 10		1.70		1.80	
4/18/2020	0.142			56.34	21.13	8	3		7.80			0.10			2.10		1.60		1,70	
4/19/2020	0.185			48.65	16.22	9	3		7.80			0.20			2,10		1.60		1.60	
4/20/2020	0.186			43.01	16,13	8	3		7.80			0.20			2.10		1.60		1,60	
4/21/2020	0.170			47.06	17,65	8	3		7.80			0.20			1,90		1.60		1.60	
4/22/2020	0.206			33.98	14.56	7	3		7.80			0.10			2,10		1.60		1.30	
4/23/2020	0.157			44.59	19.11	7	3		7.80			0,20			2.00		1.50		1,50	
4/24/2020	0.162			43.21	18.52	7	3		7.80			0.10			2.00		1.50		1,50	
4/25/2020	0.118			50.85	25,42	6	3		7.80			0.10			2.80		1,50		1,50	
4/26/2020	0.185			27.03	10.81	5	. 2		7.80			0.10			2.10		1.10		1,50	
4/27/2020	0.354			14.12	5.65	5	2		7,80			0.10			2.00		1.60		1,30	
4/28/2020	0,354			19.77	8.47	7	3		7.80			0.10			1.90		1.60		1.40	
4/29/2020	0.215			37-21	13.95	8	3		7.70			0.10			1.60		1,60		1.40	
4/30/2020	0.185			43.24	16.22	8	3		7.70			0,30			1.60		2.50		2.20	
Total	5.37	0.0	0.000	1425.62	501.46	241	ar.	380	217-10	380	2.70	r 20	0.10	0.00	62.00		50.50			
1	0.18		#DIV/0!	47.52	16.72	241		$\overline{}$			2.70		0.10	0.08		0.00	59.60	0.00		
Average	0.18	#DIV/0!	#DIV/U!	4/52	16,72	8	3	380	7.75	380	2.70	0.18	0.10	0.08	2.07	#DIV/0!	1.99	#DIV/0!	1.89	

0.000 Comments: Chemicals are measured in wet lbs unless otherwise noted

0.000

14.12

71.94

5.65

25.42

380

7.70

380

380

2.70

2.70

0.10

0.40

0.10

0.10

0.08

0.08

1.60

2.80

0.00

0.00

1.10

2.50

0,00

0.00

1,30

2.30

0.12

0.35

Max

0.0

I ceruly, under penalty of law, by this signature that this document was prepared by me, or under my direction, and the information submitted is to the best of my knowledge and belief, true, accurate and complete, I am also aware that there are significant penalties for submitting false information.

Indiana American Wate-

Sheridan-Plant

IDEM Field Rep: Dale Pershing

Certification # WT072357

PWS-ID:5229014

Month: Year

- 1		Filters			(LBS/MG)	Chemic	110 (100)	_		Tilyaice	Tana Cire	micai Da	ta (mg/L)		ÇII	ioiiiie k	esidual (n	ig/L/	Misc
	Irrated Water (MGD)	Filter Run (hours)_ TOTAL	Wash Water (MGD) Total	Total CL2 (chlorine)	Phosphate- Blend (PO4)	Total Ct2 (chlorine)	Phosphate- Blend (PO4)	Ell Alk	EH pH	Eft Hard	Row Iron	ett tron	fraw Min	s# Ma	Ell-CLZ Ell-PO4 Free	Eff.CL2	Dist CL2	Dist 61.2 Total	Remarks
5/1/2020	0.142			42,25	14,08	6	2	380	7.80	360	2.60		0.10	80,0	1.70	1,40	11.00	1,70	- Consistent Class
5/2/2020	0.184			32,61	16.30	6	3		7,80			0.10			1,80	1,50		1.40	
5/3/2020	0,200			40,00	15.00	8	3		7,70			0,20			1,80	1,50		1.30	
5/4/2020	0.195			35,90	15,38	7	3		7.80			0.10			1.90	1,10		1,40	
5/5/2020	0.162			43.21	18.52	7	3		7.80			0.10			1.80	1.60		1,50	
5/6/2020	0.184			38.04	16,30	7	3		7.80			0.10			1,90	1.60		1.50	
5/7/2020	0,163			42.94	18.40	7	3		7.70			0.10			2.10	1,50		1.40	
5/8/2020	0.171			40.94	17.54	7	3		7,70			0.10			2.00	1.60		1,40	
5/9/2020	0 159			44.03	18,87	7	3		7.80			0,10			2.40	1.40		1,50	
5/10/2020	0.177			33.90	16,95	6	3		7.70			0.10			2.80	1.40		1.40	
5/11/2020	0.180			44.44	16.67	8	3		7.80			0.10			2.10	1.40		1.30	
5/12/2020	0.173			46.24	11.56	8	2		7,80			0.10			2.20	1.50		1.40	
5/13/2020	0.177			56,50	16.95	10	3		7,80			0.10			2.10	1.60		1.50	
5/14/2020	0,176			39,77	17.05	7	3		7.70			0.20			2.00	1,50		1.50	×
5/15/2020	0,171			35.09	17.54	6	3		7.70			0.20			2,00	1.50		1.50	
5/16/2020	0.168			47.62	17,86	8	3		7.70			0.10			2.00	1.50		1.50	
5/17/2020	0.201			39.80	14 93	8	3		7.70			0.10			2.00	1.50		1.40	
5/18/2020	0.186			43.01	16.13	8	3		7,70			0.20			2.80	1.50		1.30	
5/19/2020	0.181			38,67	16.57	7	3		7.70			0.10			1.90	1,30		1.50	
5/20/2020	0.170			52.94	17,65	9	3		7.70			0.10			2.00	1.50		1.40	
5/21/2020	0.167			53.89	17,96	9	3		7.80			0.20			2.10	1.50		1.40	
5/22/2020	0.173			40.46	17,34	7	3		7,70			0.10			2.00	1.60		1.50	
5/23/2020	0.175			45.71	11,43	8	2		7.80			0.10			2.20	1.40		1.20	
5/24/2020	0.176			39.77	17,05	7	3		7,80			0.20			2.80	1.20		1.20	
5/25/2020	0.197			40.61	15,23	8	3		7.70			0.10			1.80	1.50		1.40	
5/26/2020	0.224			35,71	13,39	8	3		7,70			0.10			1.90	1.60		1 40	
5/27/2020	0.205			43.90	14.63	9	3		7.80			0.10			1.90	1,60		1.40	
5/28/2020	0.188			37.23	15,96	7	3		7.70			0.10			2.00	1.60		1.50	
5/29/2020	0.187			37.43	16,04	7	3		7.70			0.10			2.00	1,60		1.40	
5/30/2020	0.189			26.46	15.87	5	3		7.70			0.10			1,90	1.40		1,30	
5/31/2020	0.181			33.15	16,57	6	3		7.80			0.20			1.90	1,50		1,30	
Total	5.58	0.0	0.000	1272.25	501,74	228	90	380	240.10	360	2.60	3.80	0.10	0.08	63.80 0.00	45.90	0.00	43.80	
Average	0.18	#DIV/0!	#DIV/0!	41.04	16.19	7		380	7.75	360	2.60	0.12	0.10	0.08	2.06 #DIV/0!	1.48	#DIV/0!	1.41	
Min	0.14	0.0	0.000	26_46	11,43	5		380	7.70	360	2.60	0.10	0.10	0.08	1,70 0.00		0.00	1.41	

Comments: Chemicals are measured in wet lbs unless otherwise noted

Indiana American Water

Certification # WT072357

IDEM Field Rep: Dale Pershing

I certify, under penalty of law, by this signature that this document was prepared by me, or under my direction, and the information submitted is to the best of my knowledge and belief, true, accurate and complete, I am also aware that there are significant penaltics for submitting false information.

Sheridan-Plant PWS-ID:5229014

Month: Year

		Filters		Chemicals	(LBS/MG)	Chemic	als (lbs)			Physica	I and Che	mical Da	ta (mg/L)			Ch	lorine R	esidual (n	ng/L)	Misc
	Treated Water	Filter Run (hours)_ TOTAL	Wash Water (MGD) Total	Total CL2 (chlorine)	Phosphate- Blend (PO4)	Total CL2	Phosphate									EH GLZ	Efficia	Dist CL2	Dist CL2	7.7
6/1/2020	0.711	TOTAL	10(9)	33.18	18.96	(chiorine)	Blend (PO4)	ETTAIN	Ett ph)	Eff Hard	Haw Iron		Raw Mn	Eff Min		Free	fotal	Free	l'otal	Remarks
6/2/2020	0.188			42.55			4		7.80 7.80			0,30			1.80		1.50		1.20	
6/3/2020	0.223			35.87			3	_	7,80			0.00			1,90	_	1.60		1.40	
6/4/2020	0.186			43.01		9	3		7.90			0.00			2,00	-	1,50		1 40	
6/5/2020	0.186			32.26			3		7.90			0.00			1,90	-	1.10		1.30	
6/6/2020	0.192			26.04		- 6	2		7.90		-	0.00			2.00	_	1,40		1,10	
6/7/2020	0.214			42.06					7.50			0.00					1.50		1 20	
6/8/2020	0.206			24.27		5			7,80			0.20			1.70 2.00		1,20		1.00	
6/9/2020	0.200			25.00		- 5			7.70			0.00			1.80		1.40		1.20	
6/10/2020	0.169			29.59		- 6			7.70			0.00			1,90	_	1.30		1,30	
6/11/2020	0.168			35.71		6	- 3		7.70		_	0.10			2.30		1.30		1.10	
6/12/2020	0.181			33.15		6			7.70			0.00			2.10		1.30		1 20	
6/13/2020	0.187			37.43		7			7.80			0.00			2.00	_	1.30		1 10	
6/14/2020	0.190			31.58		6			7.70			0.00			2.00	_	1.30		1,20	
6/15/2020	0.207			36.65		8			7,70			0.10			2.80	_	1.30		1.10	
6/16/2020	0.195			35.90		7	4		7,70			0.00			2.00		1.40		1.10	
6/17/2020	0.202			39.60		8	4	360	7.70	380	2.50	0.00	0.09	0.06	1,90		1.20		0.80	
6/18/2020	0.192			36,46		7	5		7.70	500	Libb	0.00	0.05	0.00	2.40		1.30		1.00	
6/19/2020	0.213			32.86	23.47	7	5		7.80			0.10			3.00		1.30		1.00	
6/20/2020	0.208			38.46	14.42	8	3		7.70			0.00			2.60	-	1.30		0.90	
6/21/2020	0,205			34.15	24.39	7	5		7,70			0.00			2.80		0.90		0.60	
6/22/2020	0.176			28.41	28.41	5	5		7.80			0.00			2.50		1.20		0.50	
6/23/2020	0.190			42.11	21.05	8	4		7.80			0.00			2.40		1.00		0.90	
6/24/2020	0.197			30,46	25.38	6	5		7.80			0.00			2.30		1.30		0.80	
6/25/2020	0.178			39.33	22.47	7	4		7.80			0.00			2.30		1,00		0.90	
6/26/2020	0.176			34.09	22.73	6	4		7.80			0.00			2.40		1.30		0.50	
6/27/2020	0.212			37.74	23.58	8	5		7.70			0.00			2.40		0.80		0.80	
6/28/2020	0.167			35.93	17.96	6	3		7.70			0.10			2.60		0.80		0.60	
6/29/2020	0.184			27.17	27.17	5	5		7.80			0.10			2.60	_	0.80		0.60	
6/30/2020	0.179			44.69	22.35	8	4		7.80			0.10			2.70		0.80		0.50	
Œ															2.70		0.00		0.50	
Total	5.78	0.0		1047.70	578.28	202	111	360	209.50	380	2,50	1.10	0.09]	0.06	66.70]	0.00	36.80	0.00	29,30	
Average	0.19	#DIV/0!	#DIV/0!	34,92	19.28	7	4	360	7.76	380	2.50	0.04	0.09	0.06	2.22 #		1.23	#DIV/0!	0.98	
Min	0.17	0.0	0.000	24.27	10.42	5	2	360	7,70	380	2.50	0.00	0.09	0.06	1.60	0.00	0.80	0.00	0.50	
Max	0.22	0.01	0.000	44.69	28.41	9	5	360	7.90	380	2.50	0.30	0.09	0.06	3.00	0,00	1.60	0.00	1:40	

0.000 Comments: Chemicals are measured in wet lbs unless otherwise noted

Operator Signature:

Certification # WT072357

IDEM Field Rep: Dale Pershing

Form 100

I certily, under penalty of law, by this signature that this document was prepared by me, or under my direction, and the information submitted is to the best of my knowledge and belief, true, accurate and complete, I am also aware that there are significant penalties for submitting false information.

Indiana American Water

Sheridan-Plant

PWS-ID:5229014

Month: Year

	2,4	Filters		Chemicals	(LBS/MG)	Chemic	als (lbs)			Physica	l and Che	mical Da	ta (mg/L)			Ch	lorine Re	esidual (n	ng/L)	Misc
	Treated Water (MGD)	Filter Run (hours)_ TOTAL	Wash Water (MGD) Total	Total CL2 (chlorine)	Phosphate- Blend (PO4)	Total CL2 (chlorine)	Phosphate- Blend (PO4)	Eff Alk	Effort	Ell Hard	Raw from	AH from	Raw Mn	Elf Min	EII PO4	Effici2	EH CL2	Ost CLZ Free	Dist Cit2	Remarks
7/1/2020	0 175			28,57	17.14	5	3		7,80			0.00			2,50		1.00		0,70	
7/2/2020	0.183			38,25	27.32	7	5		7.80			0.00	(<u>-</u> -		2.80		0.70		0.40	
7/3/2020	0.260			23.08	11.54	6	3		7.80			0.00			2.80		0,60		0.40	
7/4/2020	0.119			50.42	42,02	6	5		7.80			0,00			2.80		0.60		0.40	
7/5/2020	0.187			32,09	26,74	6	5		7.80			0.00			2,80		0.60		0.30	
7/6/2020	0.209			33.49	19.14	7	4		7.80			0.10			2,60		0.70		0,50	
7/7/2020	0.188			26.60	21.28	5	4		7.80			0.10			2,60		0,70		0.30	
7/8/2020	0,186			48,39	26.88	9	5		7.80			0.20			2.50		0.70		0.30	
7/9/2020	0,186			43,01	21,51	8	4		7.70			0.10			2,50		1.60		0.50	
7/10/2020	0.186			43.01	21,51	8	4		7.70			0.10			2,70		1.80		0 60	
7/11/2020	0.177			50.85	22.60	9	4		7.70			0.00			2.30		1 60		0.50	
7/12/2020	0.174			40,23	22.99	7	4		7,70			0.00			2.30		1.60		0.50	
7/13/2020	0.183			32.79	10.93	6	2		7.70			0.10			2.40		1.60		0.50	
7/14/2020	0.131			61.07	22.90	В	3		7.70			0.00			1.70		2.00		1.80	
7/15/2020	0.173			52.02	17.34	9	3		7.70			0.10			1,80		2.00		1.10	
7/16/2020	0.181			44.20	16.57	8	3		7.70			0.00			2,00		2 20		0.90	
7/17/2020	0.183			43.72	16.39	8	3		7.70			0.00			1,80		2.20		0.60	
7/18/2020	0.165			54,55	6.06	9	1		7.70			0.00			2,00		2,30		0.70	
7/19/2020	0.195			46.15	15.38	9	3		7.70			0.00			2,00		2,20		0,60	
7/20/2020	0.195			46.15	20.51	9	4		7.70			0,00			2,80		2.20		1.20	
7/21/2020	0.182			54.95	16.48	10	3		7.70			0.00			1,90		2,20		1 20	
7/22/2020	0.199			50.25	15.08	10	3		7.60			0,00			2,00		2,90		1.70	
7/23/2020	0.153			65,36	13.07	10	2	360	7.70	320	2.70	0,00	0.11	0.07	2,10		2,50		1 20	
7/24/2020	0,158			63,29	12,66	10	2		7.60			0.10			2,10		3,00		0.50	
7/25/2020	0,173			69.36	11,56	12	2					0.00			1,70		3,10		0,90	
7/26/2020	0.203			59.11	14.78	12	3					0,00			1,70		2.70		0,80	
7/27/2020	0,165			72.73	18.18	12	3		7.70			0.00			1,70		2,30		0,70	
7/28/2020	0.197			60,91	15.23	12	3		7,60			0.00			1,70		2,90		0,70	
7/29/2020	0,195			61.54		12			7,60			0,00			1,70		3,10		0.60	
7/30/2020	0,168			71,43		12			7,60			0.10			1,70		2,80		0,60	
7/31/2020	0,203			59.11	14,78	12			7,70			0.10			1,90		2.90		0.60	
Total	5,63	0,0	0,000	1526.67	560,73	273	100	360	223.60	320	2,70	1,10	0,11	0.07	67,90	0.00	59.30	0.00	22.30	
Average	0.18	#DIV/0!	#DIV/01	49.25	18.09	9	3	360	7.71	320	2.70	0.04	0.11	0.07	2,19	#DIV/0!	1,91	#DIV/0!	0.72	
Min	0.12	0.0	0.000	23.08	6.06	-5	- 1	360	7.60	320	2.70	0.00	0.11	0.07	1.70	0.00	0.60	0.00	0.30	
Max	0.26	0.0	0.000	72.73	42.02	12	5	360	7.80	320	2.70	0.20	0.11	0.07	2,80	0.00	3.10	0.00	1.80	

Comments: Chemicals are measured in wet lbs unless otherwise noted

Indiana American Water

Operator Signature:

Certification # WT072357

IDEM Field Rep: Dale Pershing

I certify, under penalty of law, by this signature that this document was prepared by me, or under my direction, and the information submitted is to the best of my knowledge and belief, true, accurate and complete. I am also aware that there are significant penalties for submitting lake information.

Sheridan-Plant PWS-ID:5229014

Month:

Year

		Filters		Chemicals	(LBS/MG)	Chemic	als (lbs)	1		Physica	l and Che	emical Dat	a (mg/L)			Chl	lorine R	esidual (n	ng/L)	Misc
	Treated Water	Filter Run (hours)_ TOTAL	Wash Water (MGD) Total	Total CL2	Phosphate- Blend (PO4)	Total CL2 (chlorine)	Phosphate- Blend (PO4)	THAIL	Eff pH	estanos.	Itaw Iron	Efficient	Baw Mn	EH Min	EH PO4	EH CL2	Eff.CL2	Dist CL2	Dist CL2	Remarks
8/1/2020	0.143		TOTAL	69.93	13.99	10		THE PAIR	7.60	Ett Hard	ISSN INDIC	0.10	:Daw.ivin	ETI IVIII	1 80	Free	2.50	Hee	0.50	Remarks
8/2/2020	0.165			60.61	12.12	10			7.60			0.00			1.80		2.90		0.50	
8/3/2020	0.203			59.11	14.78	12			7.70	-		0.00			1.70		3.00		0.60	
8/4/2020	0.170			70.59	17.65	12			7.70			0.10			1,80		3:00		0.50	
8/5/2020	0.187			53.48	16.04	10			7.70			0.00			1.30		2.70		0.90	
8/6/2020	0.341			55.72	8.80	19	3		7.70			0.10			1.60		2.90		1.00	
8/7/2020	0.349			48,71	14.33	17	5		7.70			0.00			1.70		2.70		2.60	
8/8/2020	0.086			93,02	11.63	8	1		7.70			0.00			1.90		2.50		0.90	
8/9/2020	0.001					0	0		7.70			0.00			2.60		1.60		0.70	
8/10/2020	0.149			80.54	20.13	12	3		7.80			0.00			1.70		2.40		0.70	
8/11/2020	0,188			53,19	15.96	10		360	7.70	330	2,70	0.00	80.0	0.05	1,60		3.00		0.50	
8/12/2020	0.184			54.35	16.30	10	3		7.70			0.00			1,70		2,70		0.70	
8/13/2020	0.167			65.87	17.96	- 11			7.60			0.00			1,60		2.90		0.60	
8/14/2020	0.210			52.38	14.29	11			7.70			8.00			1.80		3.00		0.60	
8/15/2020	0 152			59.21	13.16	9			7.60			0.10			1.80		3.00		0.50	
8/16/2020	0,205			58.54	14.63	12			7,70			0.10			1.60		2.90		0.50	
8/17/2020	0.170			70.59	17.65	12			7.70			0.10			1.80		2.70		0.50	
8/18/2020	0.181			66,30	16.57	12			7.70			0.00			1.60		2.90		0.60	
8/19/2020	0.206			63.11	14.56	13			7.70			0.00			1.60		2.80		0.50	
8/20/2020	0.207			48.31	14.49	10			7.60			0.10			1,80		2.70		0.60	
B/21/2020	0.178			56,18	16.85	10			7,60			0.00			1,70		2 60		0.60	
8/22/2020	0.235			63.83	8,51	15			7,70			0.00			1.90		2,40		0.60	
8/23/2020	0.151			59.60	13.25	9			7,70			0.00			1.80		2.30		0.50	
8/24/2020	0.223			58.30	13.45	13			7.70			0.00			1.60		2.50		0.60	
8/25/2020	0.216			55,56	13.89	12			7.70			0.00			1.70		2.50		0.50	
8/26/2020	0.199			75,38	15.08	15			7.70		-	0.00			1 70		2.30		0,70	
8/27/2020	0.233			B1.55	21.46	19			7.70			0.00			1.50		2,30		0.80	
8/28/2020	0,336			50.60	14.88	17			7,70			0.10			1.60		2.20		0.70	
8/29/2020	0.265			45.28	11.32	12		_	7.60			0.00			1.60		1,90		0.60	
8/30/2020	0.209	-		57.42	14.35	12			7.60			0.10			1.80		2.10		0.60	
8/31/2020	0.206			58.25	14.56	12	3		7.70	-	-	0.10			1.70		2.10		0,50	
Total	6.12			1845.47	442,65	366			238.00	330			0.08	0.05	53.40	0.00	80.00	0.00	21.20	
Average	0.20		#DIV/0!	61.52	14.75	12	3	360	7.68	330	2.70	0.03	0,08	0.05	1.72	#DIV/0!	2.58	#DIV/0!	0.68	
Min	0.00	0.0	0,000	45 28	8.51	0	0	360	7,60	330	2.70	0.00	80.0	0.05	1.30	0.00	1.60	0.00	0.50	
Max	0.35	0.0	0.000	93.02	21.46	19	5	360	7.80	330	2.70	0.10	0.08	0.05	2.60	0.00	3.00	0.00	2.60	

0.000 Comments: Chemicals are measured in wet lbs unless otherwise noted

Operator Signature:

Form 100

Certification # WT072357

Indiana American Water

I certify, under penalty of law, by this signature that this document was prepared by rile, or under my direction, and the information submitted is to the best of my knowledge and belief, true, accurate and complete. I am also aware that there are significant penalties for submitting false information.

Sheridan-Plant

IDEM Field Rep: Dale Pershing

PW\$-ID:5229014

Month: Year

		Filters		Chemicals	(LBS/MG)	Chemic	als (lbs)			Physica	al and Ch	emical Da	ta (mg/L)			Chl	lorine Re	esidual (n	ng/L)	Misc
	Treated Water (MGD)	Filter Run (hours)_ TOTAL	Wash Water (MGD) Total	Total CL2 (chlorine)	Phosphate- Blend (PO4)	Total CL2	Phosphate Blend (PO4)	Elf Alk	Eff.pH	Efficient	Raw from	Efficen	Raw Mn	EHMIN	EH PO4	Eff CL2	Eff CL2	Oist CLZ	Dist CL2	Remarks
9/1/2020	0.171		7000	70 18	11,70	12			7,60	Z.I. T.I.I.		0.00	10000 31000	- Lit villa	1.70		2,00	- 225	0.90	(HEIIIA) KS
9/2/2020	0.268			48.51	11.19	13			7,70			0.00			1.60		1.80		1.00	
9/3/2020	0.208			67.31	14.42	14			7.60			0.10			1.40		2.30		0.90	
9/4/2020	0.221			63.35	13.57	14			7.60			0.00			1.80		2.20		1.10	
9/5/2020	0.197			60.91	10.15	12			7.60			0.00			1.60		2.40		0.50	
9/6/2020	0.188			69.15	15.96	13			7.70			0.00			2.00		2.00		0.50	
9/7/2020	0.198			65.66	15.15	13			7.60			0.00			2.50		2.10		1.30	
9/8/2020	0.197			60.91	15.23	12			7,60			0.00			1.70		2.40		1.00	
9/9/2020	0.209			66.99	14.35	14			7.60			0.10			1.80		2.10		1 40	
9/10/2020	0.212			33.02	9.43	2	2		7,60			0.00			1.70		2.10		1.50	
9/11/2020	0.110			63.64	18.18	7	2		7.60			0.00			1.80		1.60		1.30	
9/12/2020	0.122			73.77	16.39	9	2		7.60			0.00			1.10		1.80		1.10	
9/13/2020	0.176			62.50	17.05	11	- 3		7.60			0.00			1.90		1.50		1.20	
9/14/2020	0,231			\$6.28	8.66	13	2		7.60			0.00			1.80		1.50		0.60	
9/15/2020	0,195	0 1		61.54	15,38	12	3		7.60			0.00	=="		1.90		1.60		1.20	
9/16/2020	0.233			60.09	17,17	14	4		7.60			0.10	- 3		1.50		1.20		1.20	
9/17/2020	0.202			59.41	14.85	12	3		7,60			0.00			1.70		1.80		1,40	
9/18/2020	0.200			70.00	15.00	14	3		7,60			0.00			1.70		2.00		1.60	
9/19/2020	0.166			84.34	12.05	14	2		7.60		-	0.10			1.20		2.50		1,70	
9/20/2020	0.191			78.53	10,47	15	2		7.60			0.20			1.00		3.00		1,80	
9/21/2020	0,209			76.56	9.57	16	2	340	7.60	325	2.90	0.00		0.06	1.30		3.00		0.70	
9/22/2020	0,181			82.87	11.05	15	2		7.60			0.10			1.10		3.00		0.50	
9/23/2020	0,331			78.55	6.04	26	2		7.60			0.10			1.20		3.10		1,10	
9/24/2020	0.268			78.36	7.46	21	2		7.60			0.10			1.00		3.40		1.10	
9/25/2020	0.127			86.61	7,87	11	1		7.60			0.00			1.20		3.40		0.70	
9/26/2020	0.025			80.00		- 2	0					0.00			0.80		3.20		1.10	
9/27/2020	0.163			85.89	12.27	14	2					0.00			1.20		3,40		1.00	
9/28/2020	0.219			73.06	9.13	16			7.70			0.00			1.10		3.40		0.70	
9/29/2020	0.174			91,95	11 49	16	2		7,70			0.00			1.10		3.60		1.10	
9/30/2020	0.173	-		80,92	11.56	14	2		7,60			0,00			2.80		3,20		1,00	
Total	5,77	0.0	0.000	2090,84	362.82	396	70	340	213.20	225	1 200	0.00	0.00	0.00		0.001	72.50			
Average	0.19		#DIV/0!	69.69	12.51	13		340	7.61	325 325			0.00 #DIV/0!	0.06			72.60	0.00		
Merage	0.13	0.0	0.000	33.02	6.04	- 2			7.60					0.06	1.55		2,42		1,07	
Max	0.03	0.0		91.95	18.18	26		340	7.70	325 325			0.00	0.06	0.80 2.80	0.00	1.20 3.60	0.00	0.50	

0.000 Comments: Chemicals are measured in wet lbs unless otherwise noted

Operator Signature:

Certification # WT072357

IDEM Field Rep: Dale Pershing

Indiana American Water

Learnly, under penalty of law, by this signature that this document was prepared by me, or under my direction, and the information submitted is to the best of my knowledge

18

30

360

0 360

12 360 7.67

7.60

7.80

320

320

320

2.90

2.90

2,90

0.06

0,00

0.30

0.09

0.09

0.09

0.08

0.08

80.0

1.20 #DIV/0!

0.00

0,00

0.80

2,80

3.59

3.00

3,90

#DIV/01

0.00

0.00

1.49

0.50

2.70

and bellef, true, accurate and complete. I am also aware that there are significant penalties for submitting false information

Sheridan-Plant PWS-ID:5229014

Month:

Year

Form 100

October 2020

Filters Chemicals (LBS/MG) Chemicals (lbs) Physical and Chemical Data (mg/L) Chlorine Residual (mg/L) Misc Wash Filter Run Water reated Water (MGD) Total CL2 Total Ct2 (hours)_ Phosphate-Phosphate Eff CL2 Eff.CL2 Dist: CL2 Dist Ct2 (chlorine) (MGD) TOTAL Blend (PO4) (chiorine) Eff pH Eff fron Eff Min Eff BOA Total Blend (PO4) Eff Hard Raw from Baw Mn Total Total 10/1/2020 0.178 78.6 39,33 7,60 0.00 2.80 3.10 1.00 10/2/2020 0.285 80.70 35.09 23 10 7.70 0.10 2.80 3.40 1.10 10/3/2020 0,330 78.75 36,36 12 7.60 26 0:00 1.00 3.40 1.50 10/4/2020 0.183 54.64 7.60 87.43 16 10 0.00 2.80 3,00 0.50 10/5/2020 0.225 80.00 22,22 18 7.70 0.10 3.90 0.60 10/6/2020 0,204 83.33 34.31 17 7.70 0.00 0.80 3.40 1.30 10/7/2020 0.207 72.46 43.48 15 7.70 0.00 0.90 3.30 1.10 10/8/2020 0.196 71.43 35.71 0.80 7.60 0.00 14 3.90 1.20 10/9/2020 0.197 76.14 35.53 0.08 15 7.60 0.09 360 320 0.00 0.90 3.90 1,00 10/10/2020 0.195 82.05 46.15 16 7.70 0:00 0.80 3.90 0.70 10/11/2020 0.207 82,13 43,48 17 7.70 0,00 0.80 3.90 0.50 10/12/2020 0.251 79.68 35.86 20 7.60 0.00 0.80 3.90 1.70 10/13/2020 0.154 77.92 12,99 12 7.70 0.00 0.90 3.80 0.80 10/14/2020 0.245 81.63 8.16 20 7.70 0,10 0.80 3.90 1.30 10/15/2020 0.382 75.92 5.24 29 7.60 0.10 0.80 3.80 1.50 10/16/2020 0.308 74.68 9.74 7.60 2.80 0.10 3.10 1.50 10/17/2020 0.196 16 81.63 10.20 7.70 0.00 1.10 3.40 0.70 10/18/2020 0.189 79.37 10.58 15 7.70 0.20 2,80 3.20 0,50 10/19/2020 0.162 80,25 13 7.70 0.30 1.10 3.80 1.60 10/20/2020 0.372 80.65 10.75 30 7.70 0.00 0.90 3.90 2,20 10/21/2020 0.341 79.18 8.80 27 7.70 0.00 0.90 3.60 2.30 10/22/2020 0.277 90.25 10.83 7.70 0.20 1.00 3.90 2.50 10/23/2020 0.298 80.54 10.07 24 7.70 0.20 0.90 3.90 2,70 10/24/2020 0.180 83.33 11.11 15 7.70 0,00 0.90 1.60 3.90 10/25/2020 0.189 79.37 10.58 15 7.70 0.20 0.80 3.90 1.40 10/26/2020 0.153 84.97 13.07 13 7.60 0.10 0.90 3.40 2.70 10/27/2020 0.194 82.47 10.31 7.70 0.10 0.90 3.90 2,60 10/28/2020 0.183 76.50 10.93 14 7.70 0.00 0.80 3.60 2.00 10/29/2020 0.247 72.87 12.15 18 7.70 0.00 3.00 1.00 2.30 10/30/2020 0.179 67.04 11.17 12 7.70 0,10 1.00 3.20 1,70 10/31/2020 0.167 77.84 11.98 13 7.80 0.00 0.90 3.20 2.00 Total 7.07 0.0 0.000 2459.20 650.83 561 144 360 237.90 320 2.90 1.90 0.09 0.08 37.30 111,40 0.00 46.10 0.00 Average 0.23 #DIV/01 #DIV/0! 79.33 21.69

Date: 11/05/2020

0.000 Comments: Chemicals are measured in wet lbs unless otherwise noted

0.000

67.04

90.25

5.241

54.64

0.15

0.38

Max

0.0